



## Phenomenal Performance. Remarkable Workability.

TruExterior® Siding & Trim offers both and a lasting look while eliminating the need for gluing, gapping and other cumbersome and costly installation techniques.

#### **APPLICATION**

- Designed for use in non-structural applications
- Suitable for ground and masonry contact
- Can be used in moisture-prone areas
- Installation is the same regardless of the season

### **TOOLS**

- Installed using proven woodworking tools and methods
- Carbide-tipped blades and bits are recommended for a longer tool life

### **FASTENING**

- Accepts a wide variety of high-quality exterior-grade fasteners that are suitable for the local environment
- Can be fastened close to the edge
- No need for pre-drilling
- No mushrooming

### **PAINTING**

- TruExterior® products come pre-primed and do require paint
- No need to prime end cuts
- Can be painted with any high-grade exterior paint when following the paint manufacturer's instructions
- Dimensionally stable, promoting long-lasting paint adhesions, even with dark colors\*
- Paint lasts longer than on wood because TruExterior® products cycle virtually no moisture\*
- Traditional exterior-grade caulks and exterior-grade wood fillers are acceptable for filling nail holes

#### **DURABILITY**

- Virtually no moisture cycling, excellent paint durability
- WUI listed
- No need to prime ends or field cuts
- Resists rot and termite attacks\*
- No excessive swelling\*

### **BEAUTY**

- Tighter gaps, minimal movement—it will move less than PVC and vinyl
- True look of cedar, real architectural detail

## **WARRANTY**

20 year limited warranty



<sup>\*</sup>Please see TruExterior® Siding & Trim Limited Warranties and Product Data Sheets for proprietary test results, located at TruExterior.com. Always follow local building codes and construction best practices. See the complete Installation Guidelines for TruExterior® Siding & Trim at TruExterior.com.













5/8 Trim Sizes		1X Trir	m Sizes	5/4 Trim Sizes		2X Trim Sizes	
Nominal	Actual	Nominal	Actual	Nominal	Actual	Nominal	Actual
-	-	-	-	-	-	2 x 2	1-1/2" x 1-1/2"
-	_	1 x 3	3/4" x 2-1/2"	5/4 x 3	1" x 2-1/2"	-	-
5/8 x 4	5/8" x 3-1/2"	1 x 4	3/4" x 3-1/2"	5/4 x 4	1" x 3-1/2"	2 x 4	1-1/2" x 3-1/2"
-	-	1 x 5	3/4" x 4-1/2"	5/4 x 5	1" x 4-1/2"	-	-
5/8 x 6	5/8" x 5-1/2"	1 x 6	3/4" x 5-1/2"	5/4 x 6	1" x 5-1/2"	2 x 6	1-1/2 x 5-1/2"
5/8 x 8	5/8" x 7-1/4"	1 x 8	3/4" x 7-1/4"	5/4 x 8	1" x 7-1/4"	2 x 8	1-1/2" x 7-1/4"
5/8 x 10	5/8" x 9-1/4"	1 x 10	3/4" x 9-1/4"	5/4 x 10	1" x 9-1/4"	2 x 10	1-1/2" x 9-1/4"
5/8 x 12	5/8" x 11-1/4"	1 x 12	3/4" x 11-1/4"	5/4 x 12	1" x 11-1/4"	2 x 12	1-1/2" x 11-1/4"

TruExterior® Trim is reversible with woodgrain on one side and a smooth finish on the reverse. Available in a 16' length.

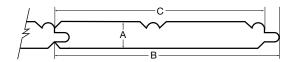
Reversible Smooth/Woodgrain Finish

<sup>\*</sup>Please see TruExterior® Siding & Trim Limited Warranties and Product Data Sheets for proprietary test results, located at TruExterior.com.





Nominal Size	Actual Thickness (A)	Actual Width (B)	Reveal (C)
5/8 x 4	5/8"	3-15/32"	3-5/32"
5/8 x 6	5/8"	5-5/16"	4-15/16"

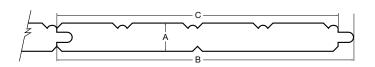


## **SINGLE BEADBOARD**

Two distinct beaded patterns—4" and 6"— to suit the most popular design trends.

### **Smooth Finish**





## **DOUBLE BEADBOARD**

The same appearance as the single-profile products, but with twice the coverage.

## Smooth Finish

<sup>\*</sup>Please see TruExterior® Siding & Trim Limited Warranties and Product Data Sheets for proprietary test results, located at TruExterior.com.



TruExterior® Siding & Trim Accessories make it easy to create polished, professional-looking siding and trim installations. Decorative yet functional, the poly-ash accessories are designed to go where other materials can't, making them the perfect complement to cedar, fiber cement and other traditional siding products, as they are suitable for ground and masonry contact.



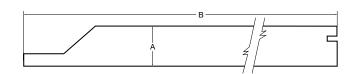
### **SKIRT BOARD**

Provides a decorative yet functional way to create the required clearance between siding and grade.

### **Available Finishes:**

- Smooth
- Woodgrain

Nominal Size	Actual Thickness (A)	Actual Width (B)
1 x 6	3/4"	5-1/2"
1 x 8	3/4"	7-1/4"
5/4 x 6	1"	5-1/2"
5/4 x 8	1"	7-1/4"





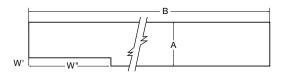
## WINDOW POCKET RABBETED TRIM

The rabbeted groove helps trim to sit flush over the window's nailing flange, eliminating the need for cuts or shims.

### Available Finishes:

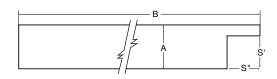
- Smooth
- Woodgrain

Nominal Size	Actual Thickness (A)	Actual Width (B)	Window Pocket (W' x W")
5/4 x 4	1"	3-1/2"	3/16" x 1-7/8"
5/4 x 6	1"	5-1/2"	3/16" x 1-7/8"
5/4 x 8	1"	7-1/4"	3/16" x 1-7/8"





Nominal Size	Actual Thickness (A)	Actual Width (B)	Siding Pocket (S' x S")
5/4 x 3	1"	2-1/2"	3/4" x 3/4"
5/4 x 4	1"	3-1/2"	3/4" x 3/4"
5/4 x 5	1"	4-1/2"	3/4" x 3/4"
5/4 x 6	1"	5-1/2"	3/4" x 3/4"
5/4 x 8	1"	7-1/4"	3/4" x 3/4"




## SIDING POCKET RABBETED TRIM

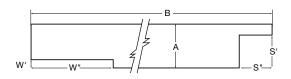
Perfect for end wall terminations, this trim with a 3/4" siding pocket accepts all TruExterior® Siding profiles.

## Available Finishes:

- Smooth
- Woodgrain



Nominal Size	Actual Thickness (A)	Actual Width (B)	Window Pocket (W' x W")	Siding Pocket (S' x S")
5/4 x 4	1"	3-1/2"	3/16" x 1-7/8"	3/4" x 3/4"
5/4 x 6	1"	5-1/2"	3/16" x 1-7/8"	3/4" x 3/4"
5/4 x 8	1"	7-1/4"	3/16" x 1-7/8"	3/4" x 3/4"




## WINDOW AND SIDING POCKET RABBETED TRIM

The ultimate accessory to build a neat, professional-looking window surround.

## Available Finishes:

- Smooth
- Woodgrain





# TruExterior® Siding & Trim Reference Guide

#### **SUSTAINABILITY**

The sustainable properties of TruExterior® Siding & Trim are a result of a combination of proprietary polymer chemistry and highly refined, recovered coal combustion products (fly ash), which are endorsed by the U.S. Green Building Council (USGBC) for use in construction materials.

 Contains a minimum of 70% recycled content—verified by SCS Global Services

### **CODE LISTINGS**

TruExterior® Siding & Trim have undergone rigorous internal and third-party testing to provide building officials, architects, contractors, specifiers, designers and others with reliable, high-performing products.

- PEI Evaluation Service Report ESR-14090—Trim and Beadboard
- California's Wildland-Urban Interface (WUI) listed—Trim and Beadboard
- Intertek CCRR-0300

## Trim

5/8 Trim Sizes		1X Trir	n Sizes	5/4 Trim Sizes		2X Trim Sizes	
Nominal	Actual	Nominal	Actual	Nominal	Actual	Nominal	Actual
_	_	_	_	_	_	2 x 2	1-1/2" x 1-1/2"
_	_	1 x 3	3/4" x 2-1/2"	5/4 x 3	1" x 2-1/2"	_	_
5/8 x 4	5/8" x 3-1/2"	1 x 4	3/4" x 3-1/2"	5/4 x 4	1" x 3-1/2"	2 x 4	1-1/2" x 3-1/2"
_	_	1 x 5	3/4" x 4-1/2"	5/4 x 5	1" x 4-1/2"	_	_
5/8 x 6	5/8" x 5-1/2"	1 x 6	3/4" x 5-1/2"	5/4 x 6	1" x 5-1/2"	2 x 6	1-1/2" x 5-1/2"
5/8 x 8	5/8" x 7-1/4"	1 x 8	3/4" x 7-1/4"	5/4 x 8	1" × 7-1/4"	2 x 8	1-1/2" x 7-1/4"
5/8 x 10	5/8" x 9-1/4"	1 x 10	3/4" x 9-1/4"	5/4 x 10	1" × 9-1/4"	2 x 10	1-1/2" x 9-1/4"
5/8 x 12	5/8" x 11-1/4"	1 x 12	3/4" x 11-1/4"	5/4 x 12	1" x 11-1/4"	2 x 12	1-1/2" x 11-1/4"

## Beadboard

Sin	gle	Double		
~	··	<		
Nominal	Actual	Nominal	Actual	
5/8 x 4	5/8" x 3-1/2"	5/8 x 8	5/8" x 6-11/16"	
5/8 x 6	5/8" x 5-1/4"	5/8 x 12	5/8" x 10-1/4"	

## Accessories

Skirt Board			v Pocket led Trim	Siding Pocket Rabbeted Trim		Window and Siding Pocket Rabbeted Trim	
Nominal	Actual	Nominal	Actual	Nominal	Actual	Nominal	Actual
1 x 6	3/4" x 5-1/2"	5/4 × 4	1" x 3-1/2"	5/4 x 3	1" x 2-1/2"	5/4 x 4	1" x 3-1/2"
1 x 8	3/4" x 7-1/4"	5/4 x 6	1" x 5-1/2"	5/4 x 4	1" x 3-1/2"	5/4 x 6	1" x 5-1/2"
5/4 x 6	1" x 5-1/2"	5/4 x 8	1" x 7-1/4"	5/4 x 5	1" x 4-1/2"	5/4 x 8	1" x 7-1/4"
5/4 x 8	1" x 7-1/4"			5/4 x 6	1" x 5-1/2"		
				5/4 x 8	1" x 7-1/4"		

Note: All TruExterior® Trim, Beadboard, and Accessory products are available in a standard 16' length.



TruExterior.com | 800-521-8486

Made in the USA

